


Worksheet 2 | My favourite fruit or vegetable



Teachers Notes

This page provides information to assist you in helping your students identify the different colours and types of fruit and vegetables.

Please note that there are many more fruits and vegetables that are not included here. So do not limit yourself to this list alone! You may even wish to create your own version of this document with examples from your class. If you do, then you can find a word document version of this resource on the Fruit & Veg Month 2021 Resources webpage (<u>healthy-kids.com.au/teachers/fruit-veg-month/2021-resources/</u>)

Colour families

Red

tomato, red capsicum, red cabbage, red onion, beetroot, red apple, strawberry, watermelon, red grape, raspberry, cherry

Orange/yellow

sweet potato, carrot, pumpkin, sweet corn, yellow tomato, yellow capsicum, mango, orange, pineapple, apricot, nectarine, rockmelon

Green

broccoli, lettuce, spinach, avocado, zucchini, cucumber, pea, sugar snap pea, green apple, honeydew melon, green grape, kiwifruit

Blue/purple

eggplant, purple carrot, purple asparagus, fig, purple grape, plum, blueberry, blackberry

White/brown

cauliflower, potato, parsnip, mushroom, brown pear, white nectarine, white peach, date

Types of fruit

Pome apple, pear, quince

Citrus

orange, grapefruit, mandarin, lime, lemon

Stone fruit

nectarine, apricot, peach, plum, cherry

Tropical and exotic

banana, mango, pineapple, guava, star fruit, dragon fruit

Berries

strawberry, raspberry, blueberry, kiwifruit and passionfruit

Melons

watermelon, rockmelon, honeydew melon

Types of vegetables

Root vegetables (we eat the root) carrot, parsnip, beetroot

Fruit-type vegetable

(has seeds inside) tomato, capsicum, eggplant, avocado

Bulb vegetables (has layers) onion, leek, garlic

Tuber vegetables

(a lump that grows underground on the root or stem) potato, sweet potato, yam

Flower vegetables (we eat the flower heads) broccoli, cauliflower, broccolini

Leafy vegetables (we eat the leaves) spinach, lettuce, kale, Chinese cabbage

Seed or pod vegetables (we eat the seeds or pods) peas, snow peas, sweet corn

Fungi

edible mushrooms and fungi

How many fruit and vegetables are in your lunchbox?

Count each fruit or vegetable. Write the number here _____

How many fruit and vegetable colours are in your lunchbox?

Count how many green fruit or vegetables are in your lunchbox. Write the number here _____.

Count how many yellow or orange fruit or vegetables are in your lunchbox. Write the number here _____.

Count how many **red** fruit or vegetables are in your lunchbox. Write the number here _____.

Count how many **blue** or **purple** fruit or vegetables are in your lunchbox. Write the number here _____.

Count how many white or brown fruit or vegetables are in your lunchbox. Write the number here _____.

How many fruit and vegetables are in your lunchbox?

Count each fruit or vegetable. Write the number here _____

How many fruit and vegetable colours are in your lunchbox?


Count how many **green** fruit or vegetables are in your lunchbox. Write the number here _____.

Count how many **yellow** or **orange** fruit or vegetables are in your lunchbox. Write the number here _____.


Count how many **red** fruit or vegetables are in your lunchbox. Write the number here _____.

Count how many **blue** or **purple** fruit or vegetables are in your lunchbox. Write the number here _____

Count how many **white** or **brown** fruit or vegetables are in your lunchbox. Write the number here _____.



Worksheet 5 | Fruit and vegetable chart



Dear parents/carers,

As part of this year's Fruit & Veg Month, your child/ren will be counting and classifying fruit and vegetables in their lunchbox.

To help with this task, please include a number of different fruit and vegetables in your child/ren's lunchbox and/or canteen order on ______(day/date).

Thank you for helping us teach your child/ren about how amazing fruit and vegetables are!

Class	teacher
-------	---------

Dear parents/carers,



As part of this year's Fruit & Veg Month, your child/ren will be counting and classifying fruit and vegetables in their lunchbox.

To help with this task, please include a number of different fruit and vegetables in your child/ren's lunchbox and/or canteen order on ______(day/date).

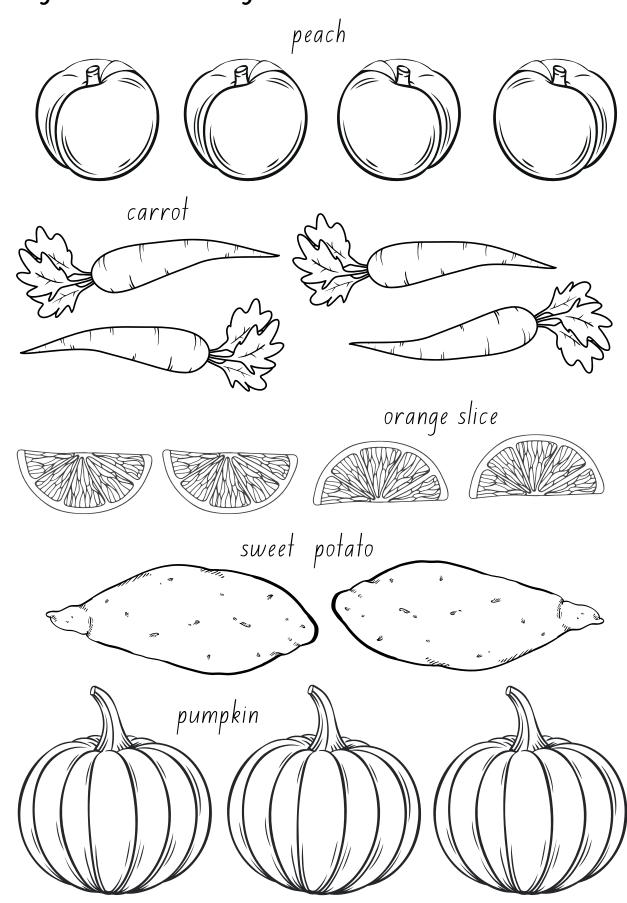
Thank you for helping us teach your child/ren about how amazing fruit and vegetables are!

Class teacher



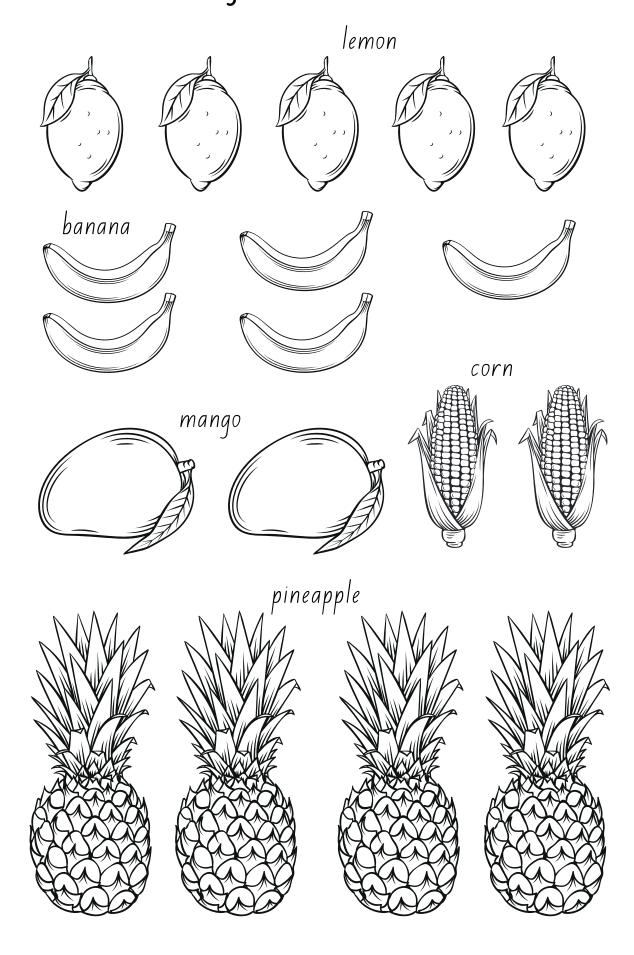


Orange fruit and vegetables

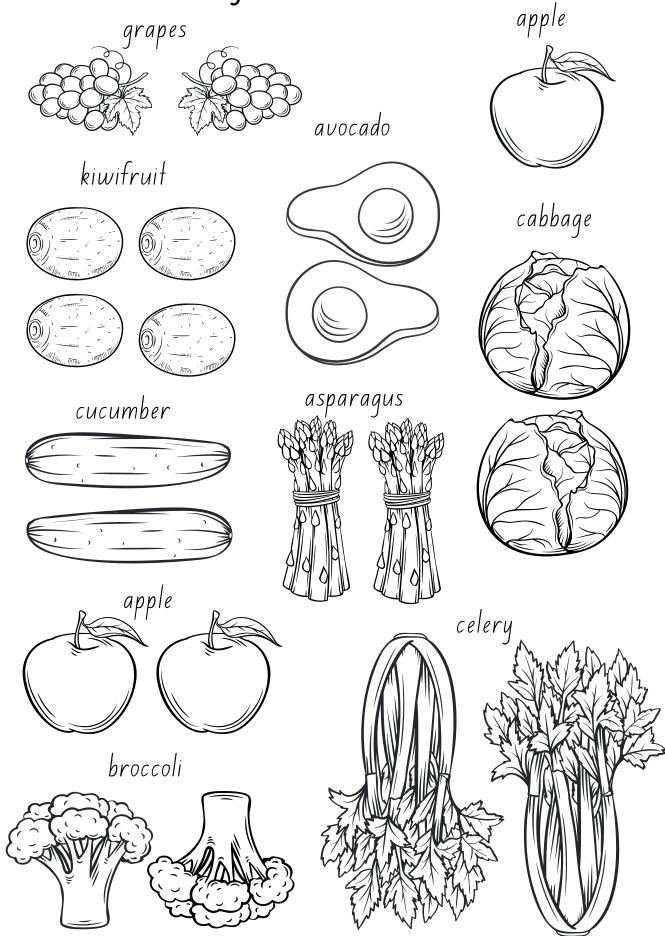


Worksheet 8.2 | Fruit and vegetable images

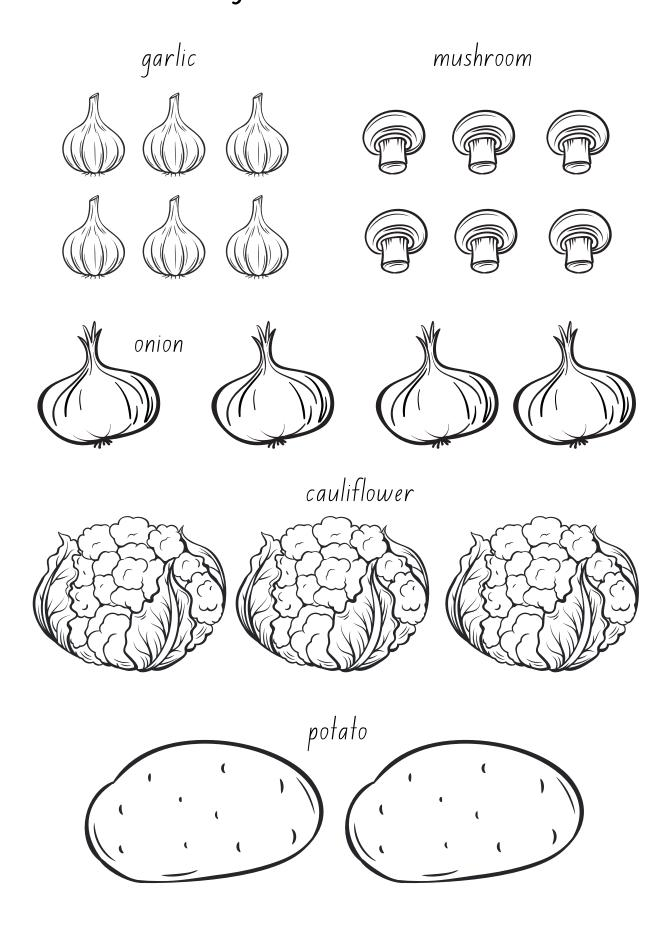
Yellow fruit and vegetables



Green fruit and vegetables





White fruit and vegetables




Blue fruit and vegetables blueberry grapes 0 O 0 0 fig fig slice plum eggplant


Red fruit and vegetables






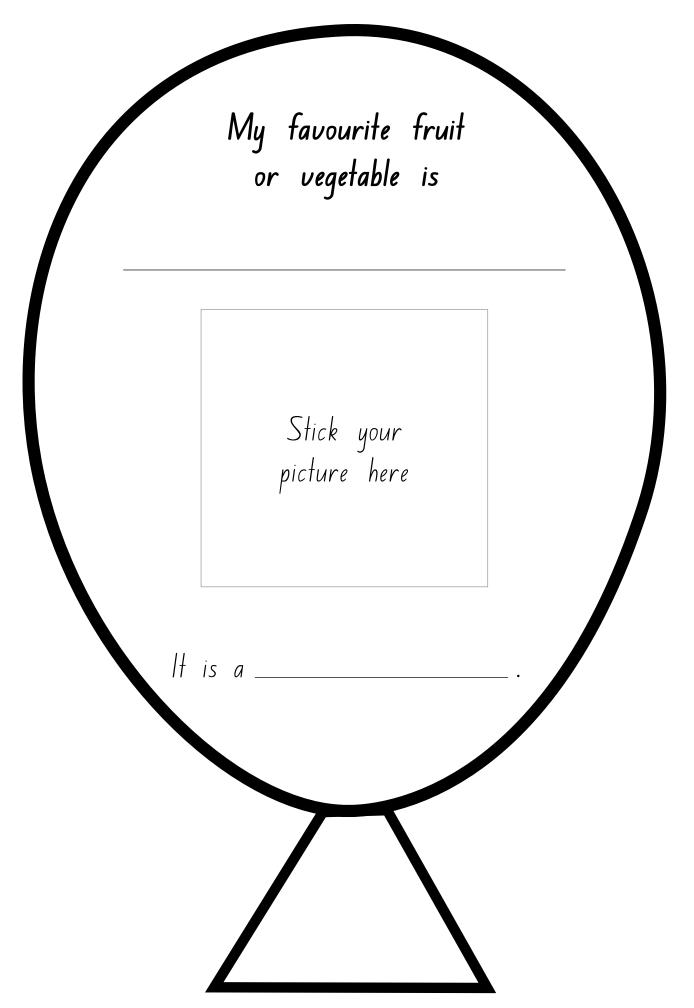


Fruit and vegetables types



Worksheet 9.4 | Fruit and vegetable colours and types





Instructions

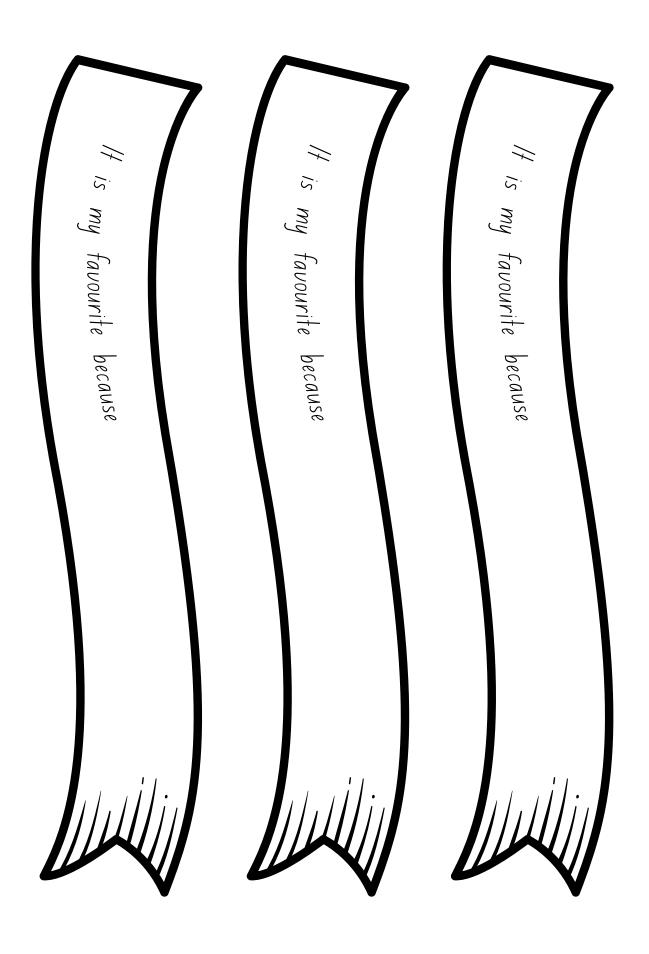
Cut up table into individual rectangles. Place into separate piles to make it easier for students to find the correct fruit and vegetable type to complete WS 10.

Types of fruit

pome fruit	citrus fruit	stone fruit	melon fruit
pome fruit	citrus fruit	stone fruit	melon fruit
pome fruit	citrus fruit	stone fruit	melon fruit
pome fruit	citrus fruit	stone fruit	melon fruit
pome fruit	citrus fruit	stone fruit	melon fruit
pome fruit	citrus fruit	stone fruit	melon fruit
pome fruit	citrus fruit	stone fruit	melon fruit
pome fruit	citrus fruit	stone fruit	melon fruit
pome fruit	citrus fruit	stone fruit	melon fruit
pome fruit	citrus fruit	stone fruit	melon fruit
berry fruit	berry fruit	tropical fruit	tropical fruit
berry fruit	berry fruit	tropical fruit	tropical fruit
berry fruit	berry fruit	tropical fruit	tropical fruit
berry fruit	berry fruit	tropical fruit	tropical fruit
berry fruit	berry fruit	tropical fruit	tropical fruit

Types of vegetables

root vegetable	fruit—type vegetable	tuber vegetable
root vegetable	fruit—type vegetable	tuber vegetable
root vegetable	fruit—type vegetable	tuber vegetable
root vegetable	fruit—type vegetable	tuber vegetable
root vegetable	fruit—type vegetable	flower vegetable
root vegetable	fruit—type vegetable	flower vegetable
root vegetable	fruit—type vegetable	flower vegetable
root vegetable	fruit—type vegetable	flower vegetable
root vegetable	seed or pod vegetable	flower vegetable
leafy vegetable	seed or pod vegetable	flower vegetable
leafy vegetable	seed or pod vegetable	flower vegetable
leafy vegetable	seed or pod vegetable	flower vegetable
leafy vegetable	seed or pod vegetable	fungi
leafy vegetable	seed or pod vegetable	fungi
leafy vegetable	seed or pod vegetable	fungi
leafy vegetable	seed or pod vegetable	fungi
leafy vegetable	tuber vegetable	fungi
leafy vegetable	tuber vegetable	fungi
fruit—type vegetable	tuber vegetable	fungi
fruit—type vegetable	tuber vegetable	fungi



Worksheet 13.1 | Why I like fruit and vegetable survey

Why I like fruit and vegetable survey

l surveyed _____ classmates.

Here are their favourite fruit or vegetables...

The reasons they like to eat their favourite fruit or vegetable is because...

Note: they can choose as many reasons as they like!

It tastes good $\frac{1}{make \ tally \ marks \ here} = \frac{1}{mite \ the \ total \ number \ of \ tally \ marks \ here}$ It is soft $\frac{1}{make \ tally \ marks \ here} = \frac{1}{mite \ the \ total \ number \ of \ tally \ marks \ here}$ It is crunchy $\frac{1}{make \ tally \ marks \ here} = \frac{1}{mite \ the \ total \ number \ of \ tally \ marks \ here}$

lt is juicy	make tally marks here	write the total number of tally marks here
lt is smooth	 make tally marks here	
They feel good eating it	make tally marks here	 write the total number of tally marks here
They like its shape	 make tally marks here	— write the total number of tally marks here
They like its colour	 make tally marks here	— write the total number of tally marks here

The most common reasons for liking a fruit or vegetable were:

l ._____

2._____

3._____


Fruit and vegetable sound

Fruit and vegetables make sounds when they are eaten or when they are being prepared for eating (e.g. being cooked or cut up).

What fruit and vegetables make these sounds? Write as many fruit and vegetable names for each sound as you can.

Crunch =	
Squish =	
Munch =	
Chomp =	
Snap =	
Pop =	
Squelch =	
Ooze =	
Drip =	


My healthy vegetable patch!



Instructions:

- **1.** Plan your patch to include as many different colours and type of vegetables as you can.
- 2. Write the name of each vegetable in the colour that matches its colour family. You can draw the vegetable too if you like.
- 3. Next to each vegetable, write its type (e.g. bulb, leafy, fruit-type, tuber).

My healthy fruit forest!



Instructions:

- **1.** Plan your forest to include as many different colours and types of fruit as you can.
- 2. Write the name of each fruit in the colour that matches its colour family. You can draw the fruit too if you like.
- 3. Next to each fruit, write its type (e.g. pome, berry, exotic, melon).

- **1.** Go to your local fruit and vegetable shop, supermarket or online grocery store.
- 2. Look for each item.
- **3.** Check out the sign in front of or above the item that shows you the price.
- **4.** Write down how much each item costs for 1kg.

Vegetable	Cost per 1kg
1 kg tomatoes	
1 kg broccoli	
1 kg carrots	
1 kg of my favourite vegetable which is	
Other vegetables	
1 kg of	
1 kg of	
1 kg of	

Fruit	Cost per 1kg	
1 kg apples		
1 kg bananas		
1 kg oranges		
1 kg of my favourite fruit which is		
Other fruit		
1 kg of		
1 kg of		
1 kg of		

Which fruit or vegetable was the most expensive?
Which fruit or vegetable was the cheapest?
Which price surprised you and why?

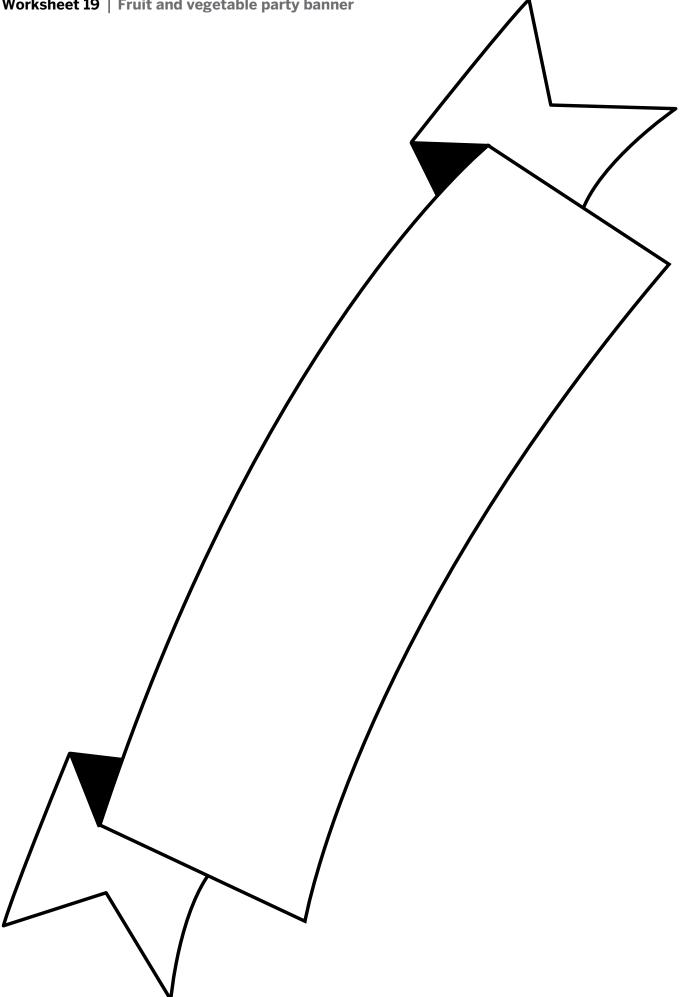
A fruit and veg pun race!

These fruit and vegetable names can be used as puns. They make the same sound, or a similar sound, as another word. So, you can swap the fruit or vegetable name for the original word to create wordplay.

Write one or more sentences that use these fruit and vegetable names in a "punny" way.

Fruit or vegetable name	Sentences
Lettuce	<i>Example:</i> Lettuce join together for a fruit and veg party! Lettuce in!
Peas	
Beet	
Mushroom	
Leek	
Bean	
Peach	
Berry	
Pear	
Grape	





Circle the face that best suits your answer.

1. I would eat more fruit and vegetables if I can snack on them in class



2. I would eat more fruit and vegetables if they are cut up and ready to eat



3. I would eat more fruit and vegetables if they are in front of me when I am hungry










No way!

Not really

l don't know



4. I would eat more fruit and vegetables if





Maybe



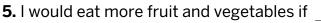
No way!

Not really

I don't know

Maybe













No way!

Not really

I don't know

Maybe

Definitely yes!



Worksheet 21.1 | What helps me to eat more fruit and vegetables charts

I would eat more fruit and vegetables if...

Figure 1.

I would eat more fruit and vegetables if I can snack on them in class



Figure 2.

I would eat more fruit and vegetables if they are cut up and ready to eat



Figure 3.

I would eat more fruit and vegetables if they are in front of me when I am hungry



Worksheet 21.2 | What helps me to eat more fruit and vegetables charts

Figure 4.

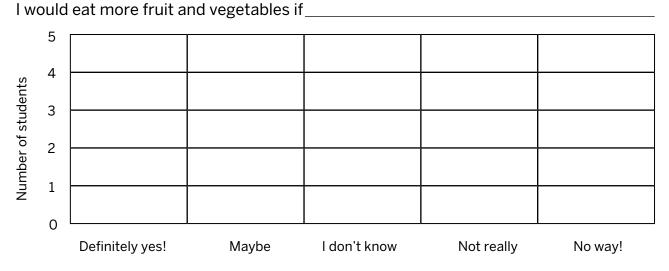


Figure 5.

I would eat more fruit and vegetables if



Which actions had the most 'definitely yes' and 'maybe' responses?

What actions would help students to eat more fruit and vegetables?

A fruit and vegetable skit

Our team is	
	(put your real names in here)
Our team name is	
	(come up with a fruit and veg related team name)
	1
Now do your research	
Our interesting facts:	
1	
2	
3	
Our jokes:	
1	
2	
3	
J	
Wordplay – alliteration, pu	uns, onomatopoeic examples we could use:
1	2

3._____ 4.____

6._____

5._____

Song/s we could use:

1		
_	 	
2		

How are we going to bring our material together? How are we going to perform it?

Student 1 character name/role	
Student 2 character name/role	
Student 3 character name/role	
Student 4 character name/role	

This is our performance plan: